ODS 96B

Optical distance sensors



en 02-2012/11 50108384



100 ... 600 mm



- Reflection-independent distance information
- Highly insensitive to extraneous light
- 2 teachable switching outputs
- PC/OLED display and key pad for configuration
- Measurement value is indicated in mm on OLED display
- Measurement mode configurable











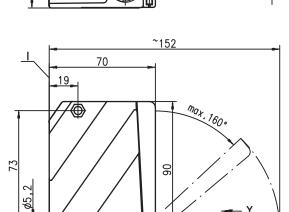


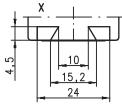
Accessories:

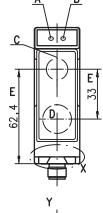
(available separately)

- Mounting systems
- Cable with M12 connector (K-D ...)
- Configuration software

Dimensioned drawing

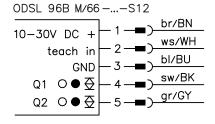






- A Indicator diode green
- B Indicator diode yellow
- C Transmitter
- **D** Receiver
- E Optical axis
- F Device plug M12x1
- G Countersinking for SK nut M5, 4.2mm deep
- H OLED display and key pad
- I Reference edge for the measurement (cover glass)

Electrical connection



ODS 96B

Specifications

Optical data

Measurement range 1) 100 ... 600mm Resolution 2) 0.1 ... 0.5 mm

configurable, factory setting: 1 mm Hysteresis

Light source LED

880nm (infrared light) Wavelength approx. 15 x 15 mm2 at Light spot 600mm

Error limits (relative to measurement distance)

Absolute measurement accuracy 1) $\pm 1.5\%$ Repeatability 3) ± 0.5% b/w detect. thresholds (6 ... 90% rem.) yes 4) Temperature compensation

Timing

Measurement time 1 ... 5¹⁾ms Response time 1) ≤ 15ms Delay before start-up ≤ 300 ms

Electrical data

Operating voltage U_B Residual ripple 10 ... 30VDC (incl. residual ripple) $\leq 15\,\%$ of U_B

Open-circuit current 150mA

Switching output 2 push-pull switching outputs 5),

PNP light switching, NPN dark switching, respectively $\geq (U_B-2\ V)/\leq 2V$

Signal voltage high/low

Indicators teach-in on GND teach-in on +UR Green LED

continuous light ready flashing fault

teaching procedure off no voltage

Yellow LED continuous light

object inside teach-in measurement distance teaching procedure object outside teach-in measurement distance flashing

Metal housing **Mechanical data**

Housing diecast zinc Optics cover glass 380g M12 connector Weight Connection type

Environmental data

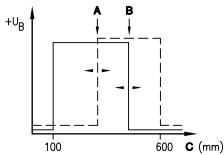
-20°C ... +50°C / -30°C ... +70°C 1, 2, 3 Ambient temp. (operation/storage) Protective circuit ⁶⁾

II, all-insulated IP 67, IP 69K 8) VDE safety class 7) Protection class 1 (acc. to EN 60825-1) LED class

IEC 60947-5-2 Standards applied

- 1) Luminosity coefficient $6\% \dots 90\%$, complete measurement range, at 20 °C, medium range of U_B , measurement object $\geq 50 \times 50 \text{ m/m}^2$
- Minimum and maximum value depend on measurement distance
- Same object, identical environmental conditions, measurement object ≥ 50x50 mm²
- Typ. ± 0.02 %/K
- The push-pull switching outputs must not be connected in parallel
- 1=transient protection, 2=polarity reversal protection, 3=short circuit protection for all outputs
- Rating voltage 250VAC, with cover closed IP 69K test acc. to DIN 40050 part 9 simulated, high pressure cleaning conditions without the use of additives. Acids and bases are not part of the test.

Switching output (example)



- 2nd switching output Α
- R 1st switching output
- Measurement distance

Order guide

Designation Part No. With M12 connector 2 switching outputs ODS 96B M/66-600-S12 501 06724

Tables

Diagrams

Remarks

- Measurement time depends on the reflectivity of the measurement object and on the measurement mode.
- Approved purpose:

The ODS 96B distance sensors are optical electronic sensors for the optical, contactless measurement of distance to objects.

ODS 96B M/66-600-S12 - 02 2012/11